

ACCELERATE 19

Security-Driven Networking

KEN XIE :: FOUNDER & CEO

Three Key Trends

Network v Security



Fortinet v Competition



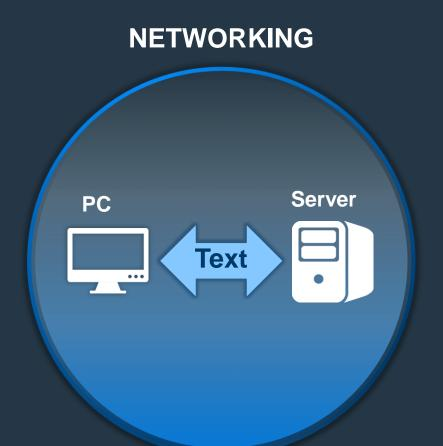




1st Generation Network Security: Connectivity

<2000

Network Vs Security







2nd Generation Network Security: Content

Network Vs Security



NETWORKING



SECURITY

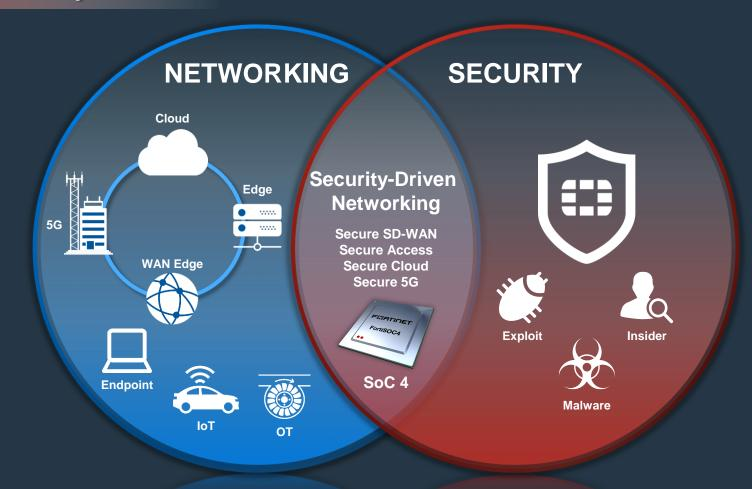




3rd Generation - Security-Driven Networking

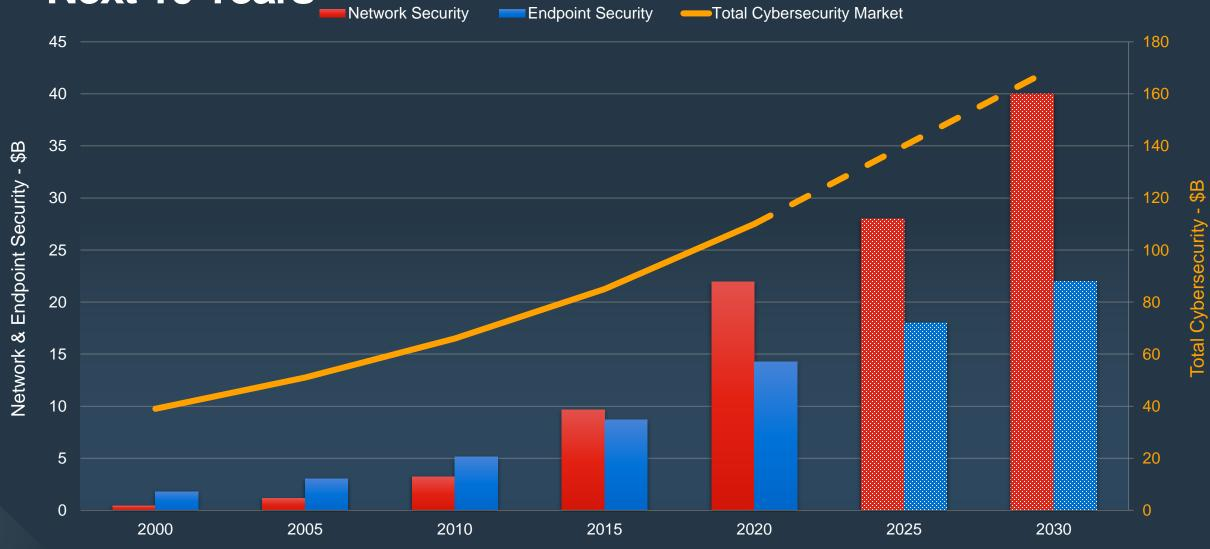


Network Vs Security





Total Cybersecurity Market Will Approximately Double In Next 10 Years



FERTINET

Fortinet Offers A Broad Multi-Cloud Security Portfolio

Edge vs Cloud



Products available BYOL and/or PAYG



The Edge Is Everywhere

Edge Vs Cloud



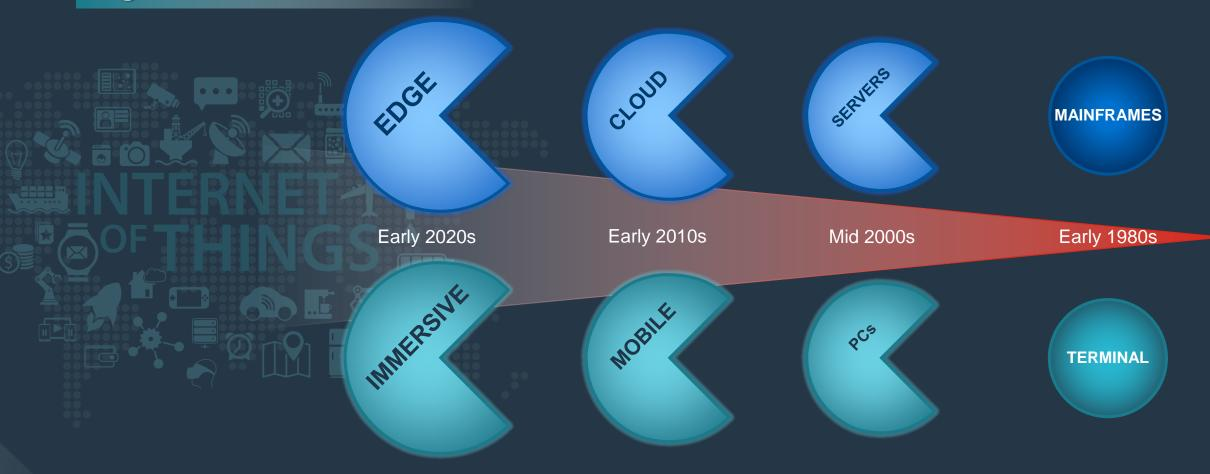
40% of large Enterprise will integrate Edge Computing by 2021, up from less than 1% in 2017

Latency and Bandwidth requirements will become critical application deployment factors for 30% of workload deployments by 2021

But Interoperability with cloud is important

The Edge Will Eat The Cloud

Edge Vs Cloud



Fortinet's ASIC SPU Technology Delivers Speed and Performance for Both Edge and Cloud

Edge Vs Cloud







Delivering The Industry's First Secure SD-WAN ASIC

Edge vs Cloud



Announcing the 100F
10X More Performance

Design specifically for SD-WAN and SD-Branch

Supports

10G Ports

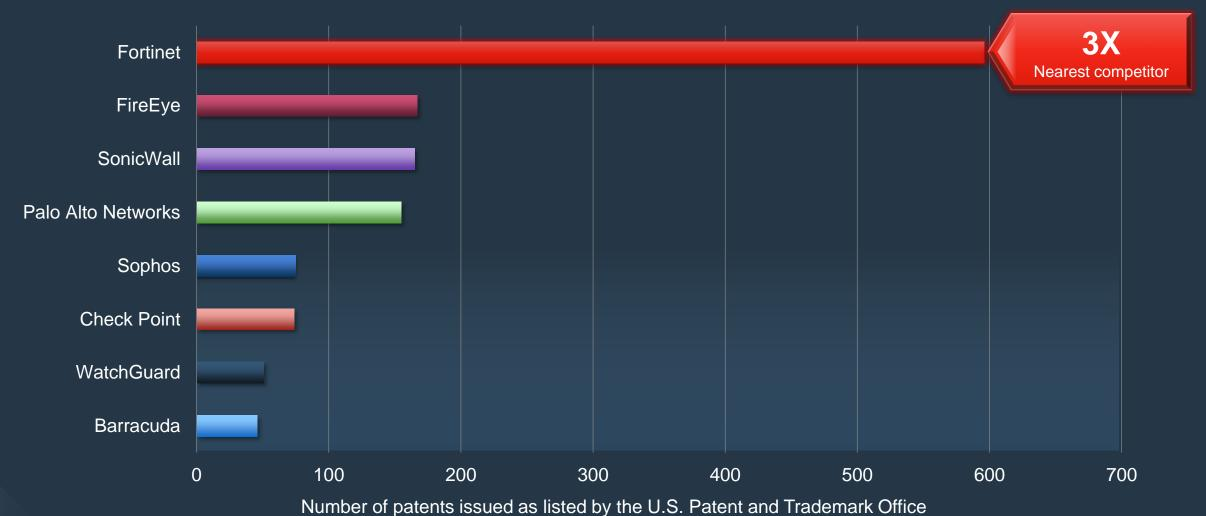
3XPerformance of The current SoC3

Available Immediately in the

FortiGate 100F

History of Leading Network Security Innovation

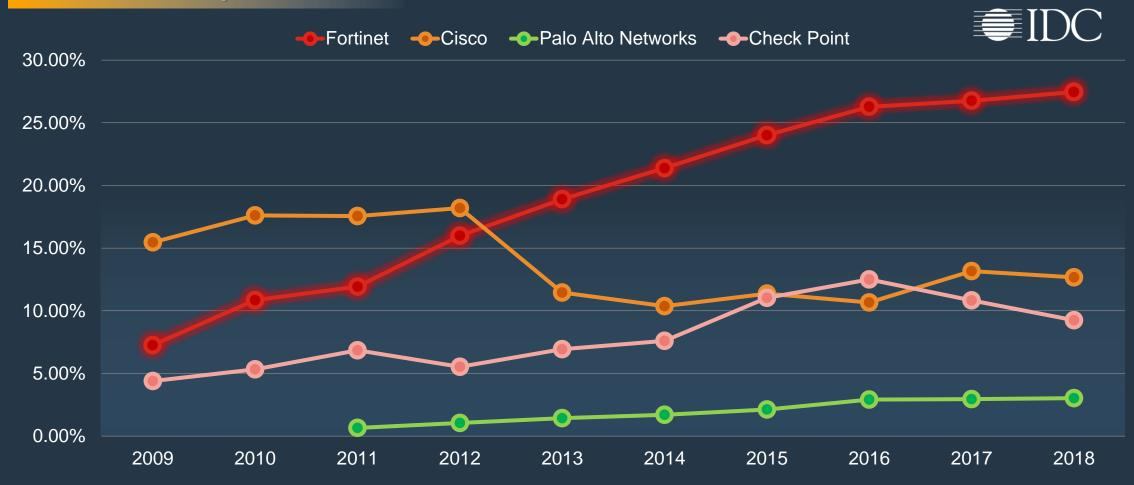
Fortinet vs Competition





#1 In FW/NGFW Appliance Unit Shipments

Fortinet vs Competition

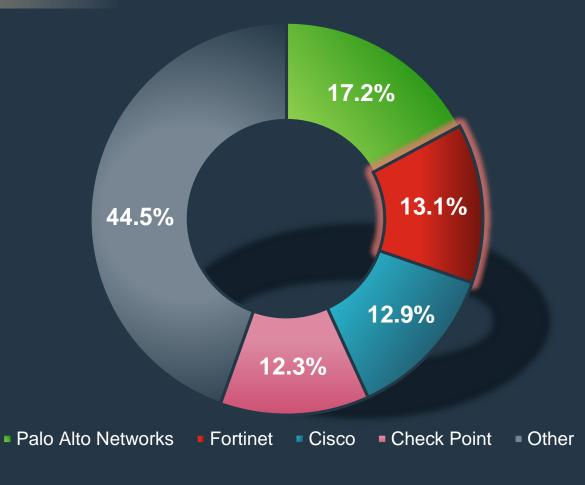


Source: IDC Worldwide Security Appliance Tracker, March 2019 (based on annual unit shipments of FW, UTM and VPN appliances)



Firewall Market Share by Revenue

Fortinet vs Competition





IDC Worldwide Security Appliance Tracker, March 2019 (Based on quarterly Firewall, UTM and VPN vendor revenues).

Fortinet Leads In Shareholder Value

Fortinet vs Competition

SHARE PRICE PERFORMANCE

	1-year	3-year	5-year	Since IPO*
Fortinet Rank	1st	1st	1st	1st
FTNT FEBRURET	62%	126%	268%	1,027%
CHKP Check Point SOFTWARE TECHNOLOGIES LTD.	-1%	26%	59%	209%
PANW paloalto NETWORKS	30%	7%	228%	348%

*FTNT IPO on 11/18/09 at \$6.25 (split adjusted); PANW IPO on 7/20/12 at \$42. CHKP performance from FTNT IPO date. Performance thru 12.31.18.



Creating The Cybersecurity Workforce Of The Future

Fortinet vs Competition

FORTINET NETWORK SECURITY EXPERT INSTITUTE





Here's How We Can Tackle The Growing Cybersecurity Skills Gap

Ken XieFounder, CEO, Fortinet

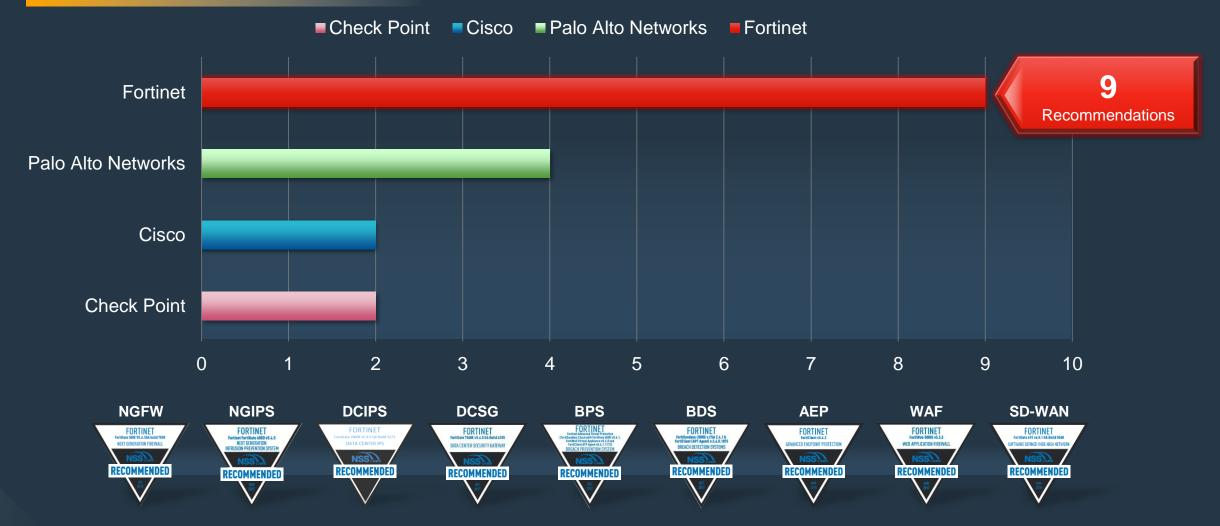






Most Validated By The Industry

Fortinet vs Competition



FortiOS 6.2 has 300+ New Features

SD-WAN



Security Fabric Evolution Continues







Fabric

Fortinet Security Fabric Builds From The Core Network

Fortinet Vs Competition

BROAD

Visibility of the entire digital attack surface

INTEGRATED

Protection and Detection of Advanced Threats

AUTOMATED

Operations, Orchestration and Response

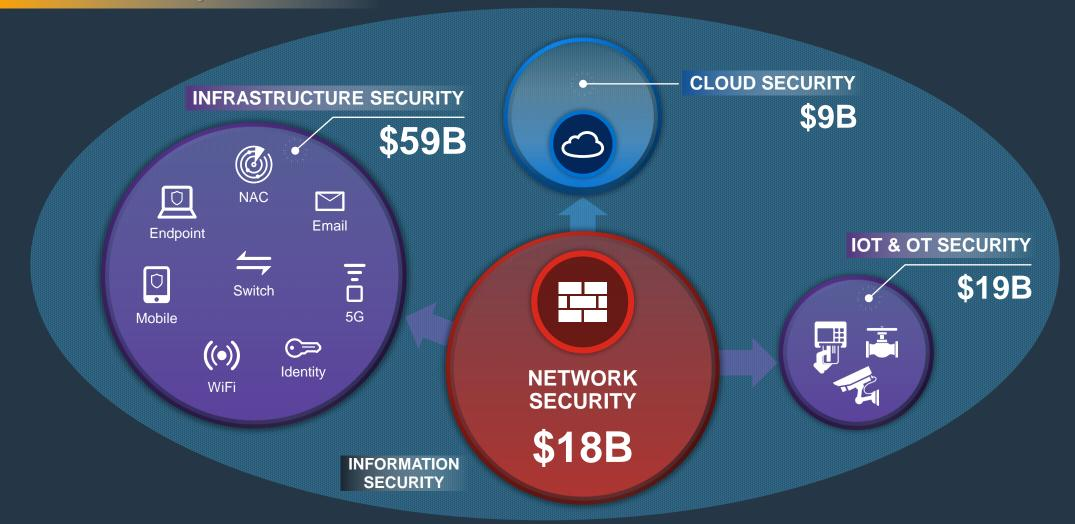


POWERED BY AI



Fortinet Is Positioned For A Bigger Total Addressable Market

Fortinet Vs Competition





Three Key Takeaways

Network v Security



Security Driven
Networking Is Accelerating
the 3rd Generation of
CyberSecurity

Cloud v Edge



The Edge Is Eating
The Cloud
Need To Protect
Both

Fortinet v Competition



We Are Leading In Technology Innovation

FERTINET